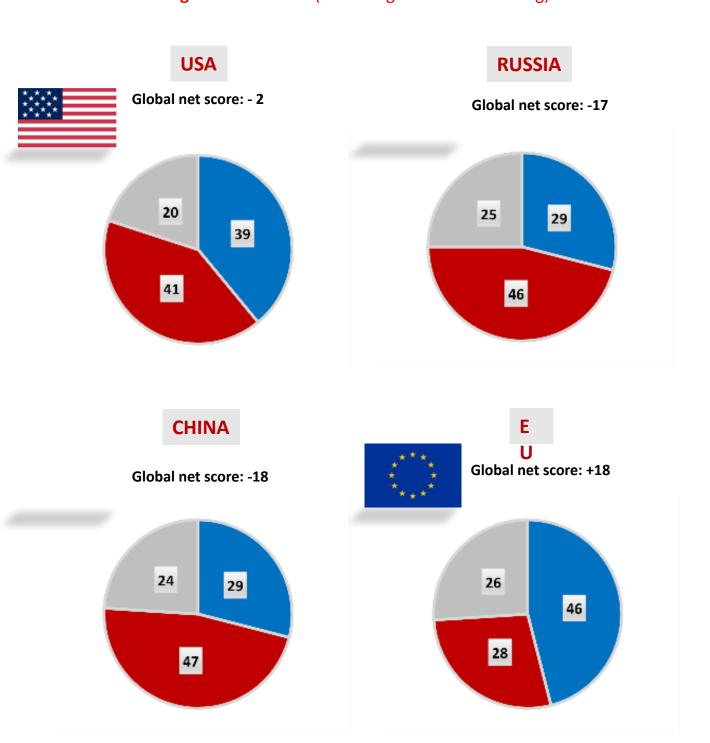
# GALLUP INTERNATIONAL PORT POL

# **SUPERPOWERS POLICIES EVALUATION**

What do you think about the international policies of the following four superpowers - are their policies stabilizing or destabilizing the world?



**Global shares** and **global net scores** (stabilizing *minus* destabilizing)





What do you think about the international policies of the following four superpowers – are their policies stabilizing or destabilizing the world?

# **USA**

# **RUSSIA**



## **TOP 5 SHARES** "STABILIZING"

VIETNAM: 76%

ALBANIA, NIGERIA: 72%

PHILIPPINES: 71%

KENYA, KOSOVO: 70%

THAILAND: 64%

### **TOP 5 SHARES** "DESTABILIZING"

**AFGHANISTAN: 72%** 

SERBIA: 71%

IRAQ: 70%

PALESTINE: 68%

PAKISTAN: 63%

# **TOP 5 SHARES** "STABILIZING"

ALBANIA: 86%

VIETNAM: 76%

SERBIA: 64%

KAZAHSTAN: 62%

INDIA: 57%

### **TOP 5 SHARES** "DESTABILIZING"

**UKRAINE: 74%** 

AUSTRIA: 70%

GERMANY, KOSOVO, POLAND: 69%

CZECH REPUBLIC: 68%

SWITZERLAND: 66%

### CHINA



## **TOP 5 SHARES** "STABILIZING"

ALBANIA: 79%

KENYA, MALAYSIA, NIGERIA: 64%

PAKISTAN: 58%

SERBIA: 56%

THAILAND: 53%

# U

Ε

## **TOP 5 SHARES** "STABILIZING"

ALBANIA: 82%

VIETNAM: 78%

COLOMBIA: 62%

MALAYSIA: 60%

**GERMANY: 59%** 

### **TOP 5 SHARES** "DESTABILIZING"

**REPUBLIC OF KOREA: 88%** 

VIETNAM: 82%

**AUSTRALIA: 80%** 

AUSTRIA: 72%

SWITZERLAND: 71%

## **TOP 5 SHARES** "DESTABILIZING"

PALESTINE: 57%

SERBIA: 51%

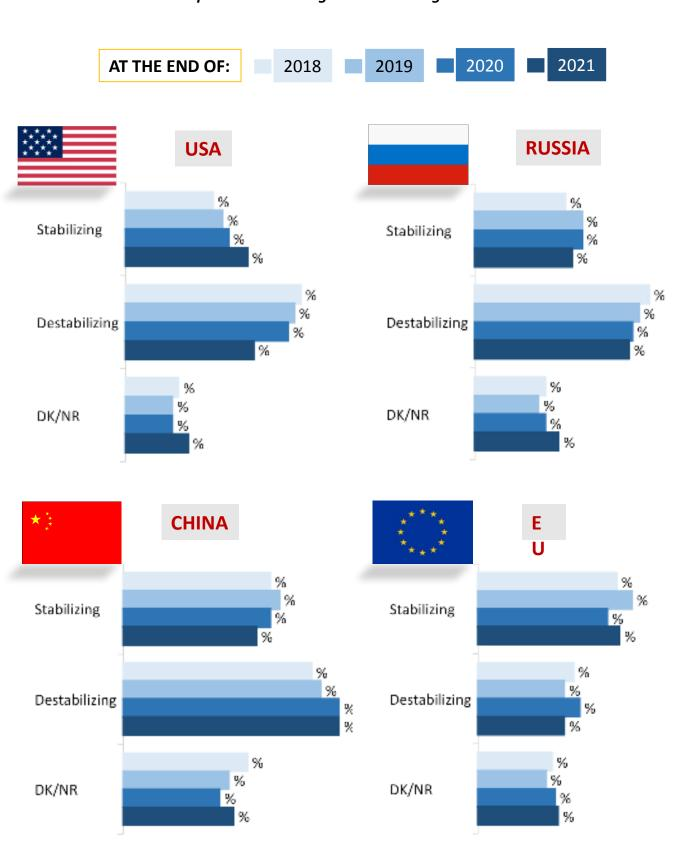
AFGHANISTAN, IRAQ: 48%

RUSSIA: 45%

HONG KONG, PAKISTAN: 44%



What do you think about the international policies of the following four superpowers - are their policies stabilizing or destabilizing the world?



<sup>-</sup> This item was not asked in the USA survey in 2020



What do you think about the international policies of the following four superpowers - are their policies stabilizing or destabilizing the world?

### **GLOBAL NET SCORES**

(stabilizing minus destabilizing)

Country	AT THE END OF 2021	AT THE END OF 2020	AT THE END OF 2019	AT THE END OF 2018
USA	-2	-19	-23	-28
RUSSIA	-17	-15	-17	-25
CHINA	-18	-15	-9	-9
EUROPEAN UNION	+18	+9	+22	+14

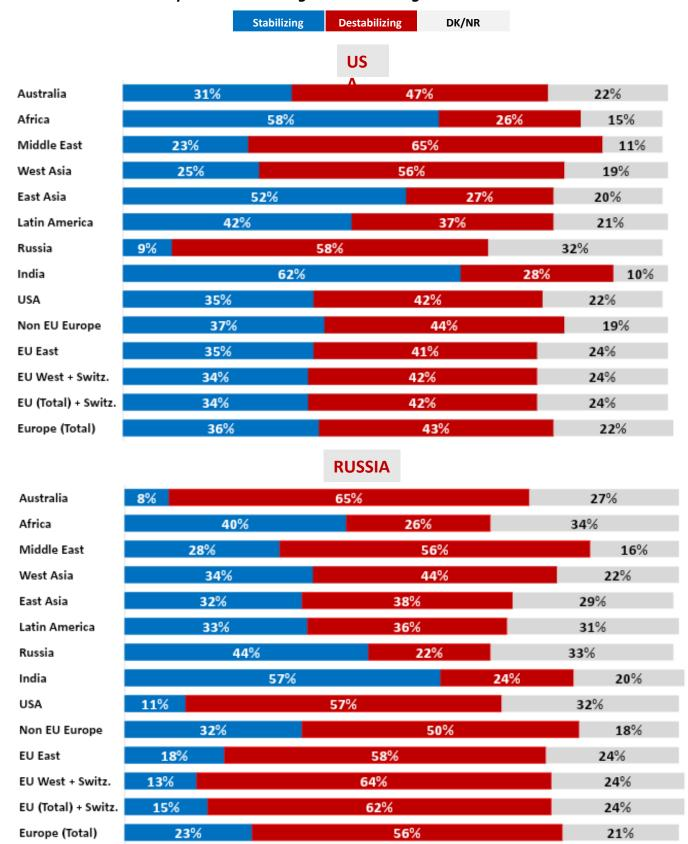
Australian results are quoted in charts/tables, but not included in Global Average calculations (survey data base not available)

<sup>–</sup> This item was not asked in the USA survey in 2020



#### SUPERPOWERS POLICIES EVALUATION BY REGIONS AND SOME HUGE COUNTRIES

What do you think about the international policies of the following four superpowers - are their policies stabilizing or destabilizing the world?

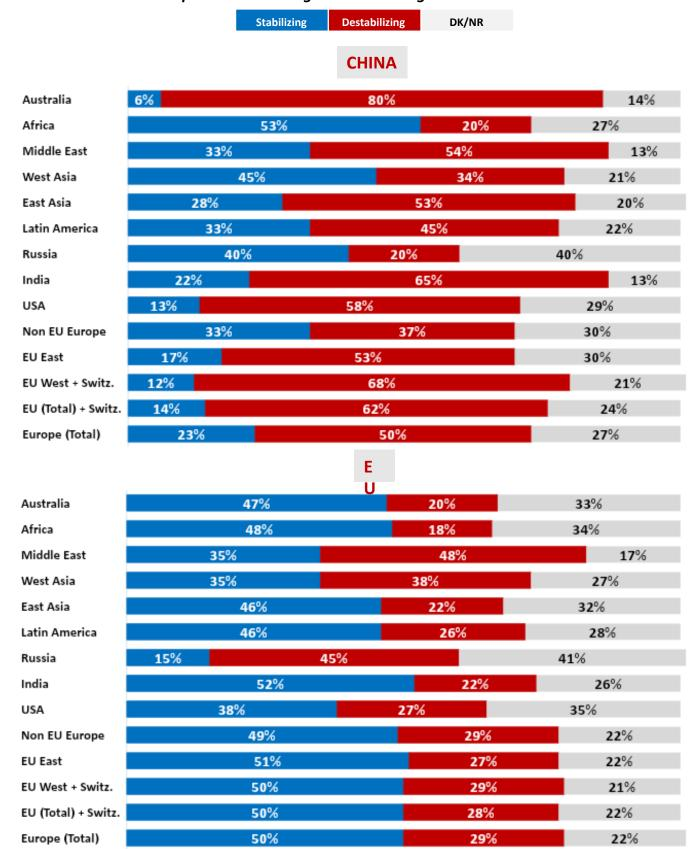




CAC HESEARCH Software compa

#### SUPERPOWERS POLICIES EVALUATION BY REGIONS AND SOME HUGE COUNTRIES

What do you think about the international policies of the following four superpowers - are their policies stabilizing or destabilizing the world?





What do you think about the international policies of the following four superpowers - are their policies stabilizing or destabilizing the world?



**USA** 

# **NET SCORES** (stabilizing *minus* destabilizing)

Country	AT THE END OF 2021	AT THE END OF 2020	AT THE END OF 2019	AT THE END OF 2018
	2021	2020	2019	
AFGHANISTAN	-52	-15	-33	-33
ALBANIA	+48		+49	+46
ARGENTINA	+7	-32	-22	-43
ARMENIA	-24	-41	-8	-25
AUSTRALIA	-16	-50		-61
AUSTRIA	-10	-16	-66	-72
AZERBAIJAN	+5	-24		
BOSNIA AND HERZEGOVINA	-39	-41	-62	-38
BULGARIA	-37	-36	-26	-36
COLOMBIA	+14	-26	-27	-29
CZECH REPUBLIC	-7	-27	-15	-18
ECUADOR	+16	0	+15	-22
GERMANY	+1	-26	-68	-68
GHANA	-23	-31	-22	+24
HONG KONG	-16	-5	-35	-55
INDIA	+34	+47	+25	+42
INDONESIA	+14	-4	-12	-11
IRAQ	-42	-49	-72	-58
ITALY	+3	-27	-37	-29
JORDAN	-42	-62		-38
JAPAN	+11	-26	-40	-43
KAZAKHSTAN	+10	-34	-15	-51
KENYA	+65	+25		



# What do you think about the international policies of the following four superpowers - are their policies stabilizing or destabilizing the world?

USA

# **NET SCORES** (stabilizing *minus* destabilizing)

Country	AT THE END OF 2021	AT THE END OF 2020	AT THE END OF 2019	AT THE END OF 2018
KOSOVO	+62		+63	+60
MALAYSIA	-3	-32	-30	
MEXICO	+5	-44	-56	-51
MOLDOVA	-30		-18	-2
NIGERIA	+54	+38	+63	-42
NORTH MACEDONIA	0	-5	-14	-15
PAKISTAN	-46	-48	-56	-38
PALESTINE	-43	-26	-55	
PERU	-10	-46	+15	
PHILIPPINES	+66	+64	+66	+59
POLAND	+19	+13	+11	+4
REPUBLIC OF KOREA	+23	-15	-49	-29
ROMANIA	-1		+8	+5
RUSSIA	-49	-51	-43	-66
SERBIA	-56	-57	-61	-59
SPAIN	-7	-59	-69	-59
SWITZERLAND	-18	-54	-71	-69
THAILAND	+52	+35	+53	-2
UK	-17	-35	-30	-44
UKRAINE	+4	+3		-15
USA	-7		-12	-9
VIETNAM	+57	+46	+61	+43



What do you think about the international policies of the following four superpowers - are their policies stabilizing or destabilizing the world?



# **NET SCORES** (stabilizing *minus* destabilizing)

Country	AT THE END OF 2021	AT THE END OF 2020	AT THE END OF 2019	AT THE END OF 2018
AFGHANISTAN	-31	-13	-25	-32
ALBANIA	+74		+22	+4
ARGENTINA	+4	-3	-1	-17
ARMENIA	-7	+26	+20	+20
AUSTRALIA	-57	-52		-65
AUSTRIA	-59	-36	-38	-38
AZERBAIJAN	+10	-10		
BOSNIA AND HERZEGOVINA	-32	-10	-50	-44
BULGARIA	-3	+17	+30	+16
COLOMBIA	-27	-11	-41	-45
CZECH REPUBLIC	-49	-50	-49	-53
ECUADOR	-2	+13	+19	-17
GERMANY	-60	-50	-51	-52
GHANA	-15	-13	-11	+15
HONG KONG	-32	-16	-26	-35
INDIA	+33	+33	+26	+36
INDONESIA	+21	+23	-7	-11
IRAQ	-15	+2	-38	-20
ITALY	-36	-20	-21	-23
JORDAN	-37	-57		-56
JAPAN	-43	-40	-46	-46
KAZAKHSTAN	+39	+54	+71	+67
KENYA	+42	+3		



What do you think about the international policies of the following four superpowers - are their policies stabilizing or destabilizing the world?

**RUSSIA** 

# **NET SCORES** (stabilizing *minus* destabilizing)

Country	AT THE END OF 2021	AT THE END OF 2020	AT THE END OF 2019	AT THE END OF 2018
KOSOVO	-65		-50	-70
MALAYSIA	+11	+8	-4	
MEXICO	+15	+17	+8	-61
MOLDOVA	+9		+3	+26
NIGERIA	+13	0	+37	-18
NORTH MACEDONIA	-17	-24	-10	-19
PAKISTAN	-25	-22	-21	-24
PALESTINE	-37	-23	-30	
PERU	+1	+2	+25	
PHILIPPINES	+23	+35	+31	+23
POLAND	-62	-54	-56	-50
REPUBLIC OF KOREA	-44	-61	-67	-63
ROMANIA	-35		-20	-25
RUSSIA	+22	+13	+34	+45
SERBIA	+41	+31	+52	+39
SPAIN	-44	-55	-66	-64
SWITZERLAND	-56	-57	-56	-55
THAILAND	+4	+7	+9	-47
UK	-53	-53	-53	-63
UKRAINE	-64	-60		-42
USA	-53		-57	-56
VIETNAM	+63	+53	+55	+27





What do you think about the international policies of the following four superpowers - are their policies stabilizing or destabilizing the world?

CHINA

# **NET SCORES** (stabilizing *minus* destabilizing)

Country	AT THE END OF 2021	AT THE END OF 2020	AT THE END OF 2019	AT THE END OF 2018
AFGHANISTAN	-18	+2	+9	-9
ALBANIA	+61		+27	+17
ARGENTINA	-4	-26	+3	-11
ARMENIA	+13	+22	+39	+27
AUSTRALIA	-74	-71		-46
AUSTRIA	-62	-37	-45	-30
AZERBAIJAN	+24	+4		
BOSNIA AND HERZEGOVINA	-21	-10	-34	-39
BULGARIA	-15	-16	+11	+4
COLOMBIA	-23	-15	-16	-27
CZECH REPUBLIC	-48	-58	-47	-35
ECUADOR	+2	-3	+21	-6
GERMANY	-58	-37	-41	-30
GHANA	-1	-8	-5	+34
HONG KONG	-2	+4	-21	-11
INDIA	-43	-37	-17	-14
INDONESIA	-11	-3	-12	+1
IRAQ	+1	+10	-3	+15
ITALY	-57	-27	-38	-30
JORDAN	-23	-35		+34
JAPAN	-62	-61	-66	-58
KAZAKHSTAN	+18	+21	+32	+41
KENYA	+58	+31		

# **SUPERPOWERS POLICIES EVALUATION BY COUNTRIES**



What do you think about the international policies of the following four superpowers - are their policies stabilizing or destabilizing the world?



# **NET SCORES** (stabilizing *minus* destabilizing)

Country	AT THE END OF 2021	AT THE END OF 2020	AT THE END OF 2019	AT THE END OF 2018
KOSOVO	-57		-28	-44
MALAYSIA	+33	+40	+25	
MEXICO	-11	+10	+8	-51
MOLDOVA	+9		+3	+31
NIGERIA	+39	+22	+65	+49
NORTH MACEDONIA	-16	-36	+4	-6
PAKISTAN	+32	+54	+58	+37
PALESTINE	-45	-30	+6	
PERU	-19	-19	+22	
PHILIPPINES	+15	+18	+13	+16
POLAND	-42	-38	-41	-32
REPUBLIC OF KOREA	-84	-72	-76	-75
ROMANIA	-34		+25	+13
RUSSIA	+20	-4	+17	+28
SERBIA	+27	+22	+46	+36
SPAIN	-37	-39	-42	-41
SWITZERLAND	-64	-49	-50	-35
THAILAND	+37	+54	+30	-34
UK	-54	-50	-41	-34
UKRAINE	-9	+7		+19
USA	-45		-50	-40
VIETNAM	-69	-84	-71	-59





What do you think about the international policies of the following four superpowers - are their policies stabilizing or destabilizing the world?

# NET SCORES

(stabilizing minus destabilizing)

	U			
Country	AT THE END OF 2021	AT THE END OF 2020	AT THE END OF 2019	AT THE END OF 2018
AFGHANISTAN	-18	+1	+3	-14
ALBANIA	+67		+56	+60
ARGENTINA	+27	+16	+22	-7
ARMENIA	+3	-3	+39	+27
AUSTRALIA	+27	+26		0
AUSTRIA	+24	+40	+37	+32
AZERBAIJAN	+32	+8		
BOSNIA AND HERZEGOVINA	+6	+19	-24	-18
BULGARIA	+27	+36	+55	+44
COLOMBIA	+39	+52	+35	+28
CZECH REPUBLIC	+16	-1	+22	+23
ECUADOR	+9	+11	+34	+3
GERMANY	+37	+56	+47	+39
GHANA	-2	-5	-3	+41
HONG KONG	-12	+10	+1	+3
INDIA	+30	+22	+19	+22
INDONESIA	+44	+32	+18	+24
IRAQ	-4	0	-26	+5
ITALY	+23	-8	-5	-12
JORDAN	-12	-51		+39
JAPAN	+10	-4	-13	-4
KAZAKHSTAN	+26	-13	+25	+2
KENYA	+52	+11		





What do you think about the international policies of the following four superpowers - are their policies stabilizing or destabilizing the world?

# NET SCORES

(stabilizing minus destabilizing)

****	U			
Country	AT THE END OF 2021	AT THE END OF 2020	AT THE END OF 2019	AT THE END OF 2018
KOSOVO	+44		+60	+66
MALAYSIA	+29	+10	+19	
MEXICO	+27	+16	+18	-51
MOLDOVA	+15		+40	+39
NIGERIA	+39	+21	+46	+42
NORTH MACEDONIA	+31	+6	+42	+40
PAKISTAN	-17	-19	-13	-17
PALESTINE	-25	-12	+18	
PERU	+6	-1	+30	
PHILIPPINES	+23	+36	+31	+9
POLAND	+34	+24	+36	+26
REPUBLIC OF KOREA	+23	-23	+8	+16
ROMANIA	+20		+60	+53
RUSSIA	-30	-30	-5	-33
SERBIA	-16	-14	-10	-11
SPAIN	+25	+30	+34	+16
SWITZERLAND	+18	+19	+32	+30
THAILAND	+17	+3	+29	-15
UK	-1	+18	+9	+2
UKRAINE	+27	+25		+27
USA	+11		+10	+8
VIETNAM	+67	+52	+59	+60



What do you think about the international policies of the following four superpowers - are their policies stabilizing or destabilizing the world?

US

Country	Stabili zing	Desta bilizin g	DK/NR	Country	Stabili zing	Desta bilizin g	DK/ NR
TOTAL	39%	41%	20%	KENYA	70%	5%	25%
AFGHANISTAN	20%	72%	8%	KOSOVO	70%	8%	21%
ALBANIA	72%	24%	4%	NORTH MACEDONIA	42%	42%	16%
ARGENTINA	40%	33%	27%	MALAYSIA	46%	49%	5%
ARMENIA	29%	53%	18%	MEXICO	47%	42%	12%
AUSTRALIA*	31%	47%	22%	MOLDOVA	23%	53%	24%
AUSTRIA	34%	44%	22%	NIGERIA	72%	18%	10%
AZERBAIJAN	33%	28%	39%	PAKISTAN	17%	63%	19%
BOSNIA & HERZEGOVINA	20%	59%	21%	PALESTINE	25%	68%	7%
BULGARIA	16%	53%	31%	PERU	31%	41%	28%
COLOMBIA	53%	39%	8%	PHILIPPINES	71%	5%	24%
CZECH REPUBLIC	39%	46%	14%	POLAND	44%	25%	31%
ECUADOR	45%	29%	26%	ROMANIA	41%	42%	17%
GERMANY	39%	38%	23%	RUSSIA	9%	58%	32%
GHANA	33%	56%	11%	SERBIA	15%	71%	14%
HONG KONG	35%	51%	15%	REPUBLIC OF KOREA	57%	34%	8%
INDIA	62%	28%	10%	SPAIN	37%	44%	19%
INDONESIA	46%	32%	22%	SWITZERLAND	29%	47%	24%
IRAQ	28%	70%	2%	THAILAND	64%	12%	24%
ITALY	41%	38%	21%	UKRAINE	41%	37%	22%
JAPAN	29%	18%	53%	UK	24%	41%	35%
JORDAN	17%	59%	25%	USA	35%	42%	22%
KAZAKHSTAN	45%	35%	21%	VIETNAM	76%	19%	5%

<sup>\*</sup>Australian results are quoted in charts/tables, but not included in Global Average calculations (survey data base not available)

Minor deviations due to rounding are possible



What do you think about the international policies of the following four superpowers - are their policies stabilizing or destabilizing the world?

## **RUSSIA**

Country	Stabili zing	Desta bilizin g	DK/NR	Country	Stabili zing	Desta bilizin g	DK/ NR
TOTAL	29%	46%	25%	KENYA	49%	7%	44%
AFGHANISTAN	27%	58%	14%	KOSOVO	4%	69%	26%
ALBANIA	86%	12%	2%	NORTH MACEDONIA	31%	48%	21%
ARGENTINA	33%	29%	38%	MALAYSIA	50%	39%	11%
ARMENIA	41%	48%	11%	MEXICO	46%	31%	23%
AUSTRALIA*	8%	65%	27%	MOLDOVA	44%	35%	21%
AUSTRIA	11%	70%	19%	NIGERIA	43%	30%	28%
AZERBAIJAN	38%	28%	34%	PAKISTAN	24%	49%	27%
BOSNIA & HERZEGOVINA	23%	55%	22%	PALESTINE	27%	64%	9%
BULGARIA	30%	33%	37%	PERU	31%	30%	39%
COLOMBIA	30%	57%	13%	PHILIPPINES	39%	16%	45%
CZECH REPUBLIC	19%	68%	13%	POLAND	7%	69%	25%
ECUADOR	31%	33%	37%	ROMANIA	22%	57%	21%
GERMANY	9%	69%	22%	RUSSIA	44%	22%	33%
GHANA	27%	42%	31%	SERBIA	64%	23%	12%
HONG KONG	21%	53%	26%	REPUBLIC OF KOREA	20%	64%	16%
INDIA	57%	24%	20%	SPAIN	18%	62%	20%
INDONESIA	41%	20%	40%	SWITZERLAND	10%	66%	25%
IRAQ	39%	54%	7%	THAILAND	32%	28%	40%
ITALY	20%	56%	25%	UKRAINE	10%	74%	16%
JAPAN	4%	47%	49%	UK	8%	61%	32%
JORDAN	15%	52%	33%	USA	11%	57%	32%
KAZAKHSTAN	62%	23%	15%	VIETNAM	76%	13%	11%

<sup>\*</sup>Australian results are quoted in charts/tables, but not included in Global Average calculations (survey data base not available)

Minor deviations due to rounding are possible

GALLUP INTERNATIONAL PROPERTY.

What do you think about the international policies of the following four superpowers - are their policies stabilizing or destabilizing the world?

### **CHINA**

Country	Stabili zing	Desta bilizin g	DK/NR	Country	Stabili zing	Desta bilizin g	DK/ NR
TOTAL	29%	47%	24%	KENYA	64%	6%	30%
AFGHANISTAN	35%	53%	13%	KOSOVO	6%	63%	31%
ALBANIA	79%	18%	3%	NORTH MACEDONIA	29%	45%	26%
ARGENTINA	32%	36%	32%	MALAYSIA	64%	31%	5%
ARMENIA	36%	23%	40%	MEXICO	37%	48%	15%
AUSTRALIA*	6%	80%	14%	MOLDOVA	35%	26%	39%
AUSTRIA	10%	72%	18%	NIGERIA	64%	25%	11%
AZERBAIJAN	38%	14%	47%	PAKISTAN	58%	26%	16%
BOSNIA & HERZEGOVINA	26%	47%	27%	PALESTINE	24%	69%	7%
BULGARIA	19%	34%	47%	PERU	26%	45%	29%
COLOMBIA	34%	57%	9%	PHILIPPINES	36%	21%	43%
CZECH REPUBLIC	18%	66%	15%	POLAND	11%	53%	35%
ECUADOR	42%	40%	19%	ROMANIA	22%	56%	22%
GERMANY	11%	69%	20%	RUSSIA	40%	20%	40%
GHANA	30%	31%	39%	SERBIA	56%	29%	16%
HONG KONG	41%	43%	16%	REPUBLIC OF KOREA	4%	88%	7%
INDIA	22%	65%	13%	SPAIN	23%	60%	17%
INDONESIA	35%	46%	19%	SWITZERLAND	7%	71%	22%
IRAQ	48%	47%	5%	THAILAND	53%	16%	31%
ITALY	12%	69%	19%	UKRAINE	27%	36%	37%
JAPAN	3%	65%	32%	UK	9%	63%	28%
JORDAN	25%	48%	26%	USA	13%	58%	29%
KAZAKHSTAN	49%	31%	20%	VIETNAM	13%	82%	6%

<sup>\*</sup>Australian results are quoted in charts/tables, but not included in Global Average calculations (survey data base not available)

Minor deviations due to rounding are possible



What do you think about the international policies of the following four superpowers - are their policies stabilizing or destabilizing the world?

Country	Stabili zing	Desta bilizin g	DK/NR	Country	Stabili zing	Desta bilizin g	DK/ NR
TOTAL	46%	28%	26%	KENYA	57%	5%	38%
AFGHANISTAN	30%	48%	21%	KOSOVO	58%	14%	28%
ALBANIA	82%	15%	2%	NORTH MACEDONIA	58%	27%	14%
ARGENTINA	45%	18%	37%	MALAYSIA	60%	31%	9%
ARMENIA	33%	30%	37%	MEXICO	52%	25%	24%
AUSTRALIA*	47%	20%	33%	MOLDOVA	47%	32%	21%
AUSTRIA	53%	29%	18%	NIGERIA	57%	18%	24%
AZERBAIJAN	47%	15%	38%	PAKISTAN	27%	44%	29%
BOSNIA & HERZEGOVINA	42%	36%	22%	PALESTINE	32%	57%	11%
BULGARIA	49%	22%	29%	PERU	35%	29%	36%
COLOMBIA	62%	23%	14%	PHILIPPINES	37%	14%	49%
CZECH REPUBLIC	51%	35%	15%	POLAND	53%	19%	28%
ECUADOR	42%	33%	25%	ROMANIA	53%	33%	13%
GERMANY	59%	22%	19%	RUSSIA	15%	45%	41%
GHANA	30%	32%	39%	SERBIA	35%	51%	15%
HONG KONG	32%	44%	24%	REPUBLIC OF KOREA	53%	30%	17%
INDIA	52%	22%	26%	SPAIN	55%	30%	15%
INDONESIA	58%	14%	28%	SWITZERLAND	47%	29%	24%
IRAQ	44%	48%	8%	THAILAND	37%	20%	43%
ITALY	52%	29%	18%	UKRAINE	51%	24%	25%
JAPAN	22%	12%	66%	UK	33%	34%	34%
JORDAN	28%	40%	32%	USA	38%	27%	35%
KAZAKHSTAN	51%	25%	23%	VIETNAM	78%	11%	11%

<sup>\*</sup>Australian results are quoted in charts/tables, but not included in Global Average calculations (survey data base not available)

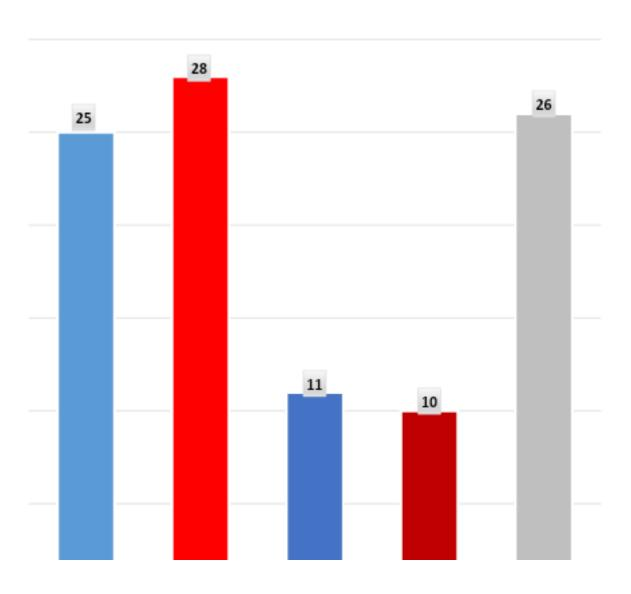
Minor deviations due to rounding are possible



# Attitudes towards the US after the withdraw from Afghanistan

Has your attitude towards the US changed after the withdraw from Afghanistan or not?

# **Global attitudes**





# Attitudes towards the US after the withdraw from Afghanistan

Has your attitude towards the US changed after the withdraw from Afghanistan or not?

Top 5 Unchanged – remained positive	Top 5 Unchanged – remained negative		
Albania (68%)	Serbia (64%)		
Kosovo (56%)	Palestine (52%)		
Republic of Korea (41%)	Afghanistan (50%)		
Ukraine (38%)	Pakistan (49%)		
Kenya (37%)	North Macedonia (43%)		

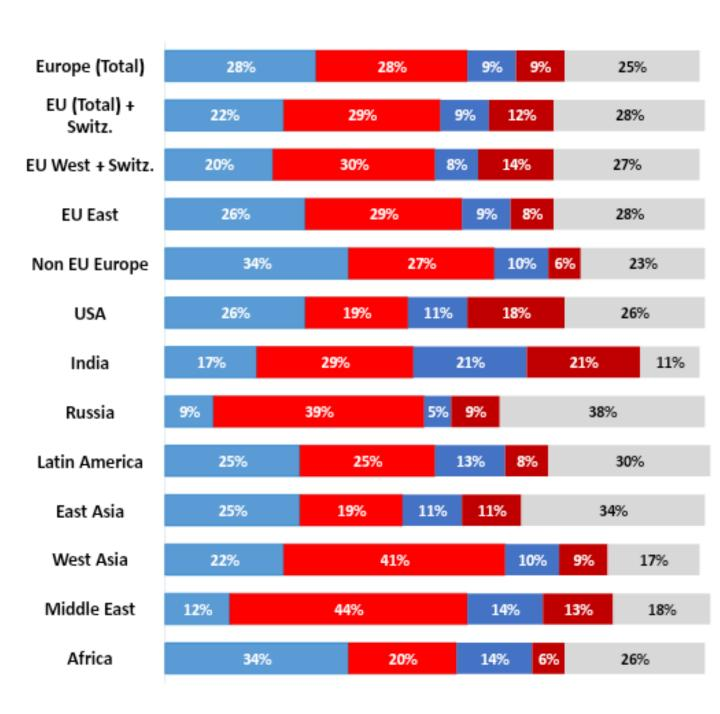
Top 5 Changed – it is positive now	Top 5 Changed— it is negative now			
Nigeria (21%); India (21%)	Iraq (21%); India (21%)			
Malaysia (20%)	USA (18%)			
Colombia (19%)	Republic of Korea (17%)			
North Macedonia (18%); Palestine (18%)				
	Hong Kong (16%), Austria (16%)			
Ghana (14); Ecuador (14%); Iraq (14%);				
Ukraine (14%); Thailand (14%)	Spain (15%); UK (15%)			

Dire CAC RESEARCH Subsembles

#### **CHANGE IN ATTITUDES BY REGIONS AND SOME HUGE COUNTRIES**

Has your attitude towards the US changed after the withdraw from Afghanistan or not?







# Attitudes towards the US after the withdraw from Afghanistan

Has your attitude towards the US changed after the withdraw from Afghanistan or not?

(Countries presented in alphabetical order)

Country	Unchanged - positive	Unchanged - negative	Changed - positive	Changed - negative	No response
TOTAL	25%	28%	11%	10%	26%
AFGHANISTAN	28%	50%	10%	10%	1%
ALBANIA	68%	24%	6%	2%	-
ARGENTINA	25%	22%	8%	4%	40%
ARMENIA	31%	15%	9%	6%	40%
AUSTRIA	18%	33%	6%	16%	27%
AZERBAIJAN	21%	19%	6%	5%	49%
BOSNIA & HERZEGOVINA	36%	23%	6%	6%	29%
BULGARIA	11%	41%	10%	6%	33%
COLOMBIA	26%	28%	19%	13%	15%
CZECH REPUBLIC	27%	35%	8%	9%	20%
ECUADOR	27%	18%	14%	6%	35%
GERMANY	21%	26%	11%	14%	27%
GHANA	32%	37%	14%	7%	11%
HONG KONG	18%	34%	10%	16%	22%
INDIA	17%	29%	21%	21%	11%
INDONESIA	28%	23%	13%	6%	31%
IRAQ	16%	41%	14%	21%	8%
ITALY	34%	23%	10%	13%	20%
JAPAN	9%	11%	3%	13%	64%
JORDAN	10%	40%	10%	6%	34%
KAZAKHSTAN	30%	32%	10%	12%	16%

The table continues on the next page

Minor deviations due to rounding are possible

# Attitudes towards the US after the withdraw from Afghanistan

nistan

Has your attitude towards the US changed after the withdraw from Afghanistan or not?

Country	Unchanged - positive	Unchanged - negative	Changed - positive	Changed - negative	No response
KENYA	37%	7%	7%	4%	46%
KOSOVO	56%	8%	4%	2%	29%
NORTH MACEDONIA	33%	43%	18%	5%	-
MALAYSIA	17%	29%	20%	12%	22%
MEXICO	23%	33%	10%	4%	30%
MOLDOVA	18%	23%	11%	9%	38%
NIGERIA	34%	17%	21%	8%	21%
PAKISTAN	12%	49%	12%	9%	17%
PALESTINE	9%	52%	18%	8%	12%
PERU	24%	25%	12%	9%	30%
PHILIPPINES	29%	11%	11%	5%	44%
POLAND	32%	16%	11%	8%	34%
ROMANIA	33%	22%	7%	12%	25%
RUSSIA	9%	39%	5%	9%	38%
SERBIA	10%	64%	8%	3%	14%
REPUBLIC OF KOREA	41%	17%	9%	17%	16%
SPAIN	20%	33%	8%	15%	24%
SWITZERLAND	16%	32%	9%	12%	31%
THAILAND	29%	14%	14%	4%	39%
UKRAINE	38%	18%	14%	8%	23%
UK	13%	32%	6%	15%	34%
USA	26%	19%	11%	18%	26%





# (GIA Members and Partners presented in alphabetical order)

Country	Vendor Company	Sample size	Method	Fieldwork	Universe
AFGHANISTAN	Company: ACSOR- Surveys	1024	CATI	13–16 October 2021	18+, National
ALBANIA	Index Kosova	501	F2F	November 2021	18+, National
ARGENTINA	Voices!	821	CAWI	11-24 November 2021	18+, National
ARMENIA	MPG LLC	1001	CATI	16-27 November 2021	18+, National
AUSTRALIA	Roy Morgan	1184	Online	25-28 November 2021	18+, National
AUSTRIA	Das Österreichische Gallup Institut GmbH	1000	CAWI	14-20 November 2021	14+, National
AZERBAIJAN	SIAR Research and Consulting Group	500	Telephone	01-10 December 2021	18+, National
BOSNIA & HERZEGOVINA	Mareco Index Bosnia	1000	Online	01-21 November 2021	18+, National
BULGARIA	Gallup International Balkan	803	F2F	28 Oct - 05 Nov 2021	18+, National
COLOMBIA	Centro Nacional de Consultoría	775	CATI	10 Nov - 10 Dec 2021	18+, National
CZECH REPUBLIC	Mareco IVP	1000	F2F	October 2021	18+, National
ECUADOR	CEDATOS	730	F2F	01-09 December 2021	16+, Urban
GERMANY	GIA	1000	Online	01-10 December 2021	16+, National
GHANA	Positive Insights	1000	F2F	25 Oct - 26 Nov 2021	18+, National
HONG KONG	CSG	524	Online	19-30 November 2021	18+, cities
INDIA	Convergent	1124	F2F/ Telephone	Nov-Dec 2021	18+, 12 Major Cities



# End of Year Survey 2021 Participants -contd.

(GIA Members and Partners presented in alphabetical order)

Country	Vendor Company	Sample size	Method	Fieldwork	Universe
INDONESIA	Deka	689	Online	08 Nov- 12 Dec 2021	18+, National
IRAQ	IIACSS	1000	F2F	03-22 November 2021	18-81, Urban
ITALY	DOXA	1046	F2F	15-28 November 2021	15+, National
JAPAN	Nippon Research Center	1154	F2F	02-14 October 2021	18-79, National
JORDAN	Infographic Market Research (IMR)	885	CATI	03-21 December 2021	18-75, National
KAZAKHSTAN	BISAM - CENTRAL ASIA	493	CATI	December 2021	18+, National
KENYA	Mind Pulse	1000	F2F	Nov-Dec 2021	18+, Major Cities
KOSOVO	Index Kosova	953	CATI	November 2021	18+, National
NORTH MACEDONIA	BRIMA	1210	F2F	15-30 November 2021	18+, National
MALAYSIA	Central Force	1002	CATI	Oct-Nov 2021	18+, National (mobile)
MEXICO	BRAIN	501	Online	October 2021	18-64, 3 Major Cities
MOLDOVA	CBS-Research	1205	CATI	06-12 October 2021	18+, National
NIGERIA	Market Trends International	1000	F2F	Oct - Nov 2021	18+, National
PAKISTAN	Gallup Pakistan	1000	CATI	22 Oct - 03 Nov 2021	18+, National
PERU	DATUM Internacional	1000	Online	24 Sep-05 Oct 2021	18-70, Urban
PHILIPPINES	PSRC	1000	F2F	12 Nov-08 Dec 2021	18-65, National



# End of Year Survey 2021 Participants -contd.

(GIA Members and Partners presented in alphabetical order)

Country	Vendor Company	Sample size	Method	Fieldwork	Universe
POLAND	Mareco Polska	1009	F2F	06-20 October 2021	18+, National
ROMANIA	Kantar	500	CAWI	October	18-64, National
RUSSIA	ROMIR	960	Online	25 Oct-05 Nov 2021	18+, Cities 10,000+
SERBIA	TMG Insights	1009	F2F	04 Oct-07 Nov 2021	18+, National
REPUBLIC OF KOREA	Gallup Korea	1500	F2F	05-28 November 2021	19+, National
SPAIN	SIGMA DOS	900	CAWI	October 2021	18, National
SWITZERLAND	Gallup AG Switzerland	1000	Online	01-10 December 2021	16+, National
THAILAND	Infosearch Limited	600	F2F	08-28 November 2021	18+, National
TURKEY	BAREM	1003	CATI	25 Oct - 08 Dec 2021	18+, National
UKRAINE	ROMIR & Kyiv International Institute of Sociology and Democratic Initiatives Foundation	2003	CATI	02-11 November	18+, National
UK	ORB International	1051	Online	06-10 December 2021	18+, National
USA	Survey Monkey	1032	Online	13 January 2022	18+, National
VIETNAM	Indochina Research	601	F2F	26 Oct-10 Nov 2021	18-64, 4 Major Cities

<sup>\*</sup> Please note that due to political, religious and sociocultural considerations, in rare cases certain questions or statements are not asked in each country.